

# Industrial Dual 802.11ac 2.4G/5G 2T2R MIMO Wireless AP JetWave 3220V3 Series



#### **Overview**

The JetWave 3220 series is an industrial 802.11n/ a/b/g/ac Wireless AP which offers a high performance and reliability wireless solution for both 2.4G and 5G radio band. With the JetWave 3200 series wireless access point, a network designer will easily achieve the integration of wired and wireless networks.

With the new generation 802.11ac MIMO technology, the multi-radio offers a high data rate of up to 866Mbps per radio, provide flexible wireless backbone deployment options, and provide the redundant wireless connections to increase the reliability of the entire wireless network. The JetWave 3220-M12 series equips with dual Gigabit Ethernet M12 anti-vibration connector for vehicle installation

For secure remote connectivity, JetWave 3220 V3 supports IPsec and OpenVPN. All packets transferred in VPN tunnel are encrypted and sensitive data are secured.

JetWave 3220 V3 and Korenix WLAN controller compose solution-based wireless network. All wireless networks provided by JetWave 3220 V3 APs are central managed for fast deployment, roaming performance and immediate configuration changes.

- Dual Radio Configurable: 802.11 a/b/g/n/ac and 2.4G/5G Band
- 802.11ac 2T2R MIMO doubles data rate up to 866Mbps per radio
- Rugged M12 ani-vibration connector for vehicle installation (3220-M12 V3)
- Support IPsec, OpenVPN
- LAN/Wireless Link Fault Pass-Through
- Dual Radio Bridge and Redundancy
- LAN/WAN/WIFI Bridging and Routing
- Korenix View, SNMP, Korenix NMS
- Controller-Based Central Management
- Industrial IP31 Aluminum Housing
- Gigabit PoE+ power input
- DC24V(12~48V) Redundant DC Power Input, DI + DO
- EN50121-4, -40~70°C operating temp.
- JetWave 3220 V3: Dual 802.11ac 2.4G/5G 2T2R MIMO Radio with Dual Gigabit Ethernet
- JetWave 3220-M12 V3: Dual 802.11ac 2.4G/5G 2T2R MIMO Radio with Dual Gigabit Ethernet M12 Connector

The JetWave 3220 series can function as an AP/CPE, WDS modes for different point to point or point to multiple point network applications. The additional Routing mode allows to separate the LAN and WLAN to different IP subnet, and perform NAT routing. The advanced features include LAN to WLAN Link Fault Pass-Through, Dual Radio Bridging and Redundancy, high speed gigabit Ethernet transmission, Wireless QoS (WMM) and complete wireless security and packet encryption.

The JetWave 3220 series is an industrial grade design with the significant features of gigabit PoE+, dual 24V(12~48V)DC power input, IP31 Housing and Digital Input/Output. The design of the EN50121-4 approved and wide operation temperature design allows users to install the device under harsh environmental conditions.

### Wireless Redundancy

JetWave 3220 V3 supports two Wifi interfaces that can be configured as 802.11a/g/n/ac and 2.4/5G band. By connecting the two Wifi interfaces to the same peer, the two links backup with each other. Users can assign primary link on one interface and backup link on the other.

#### Secure Remote Connection: IPsec & OpenVPN

VPN connectivity is typical application in JetWave devices. JetWave 3220 V3 supports IPsec for point-topoint VPN tunnel and OpenVPN tunnel from filed site to control center. All packets transferred in VPN tunnel are encrypted and sensitive data are secured.

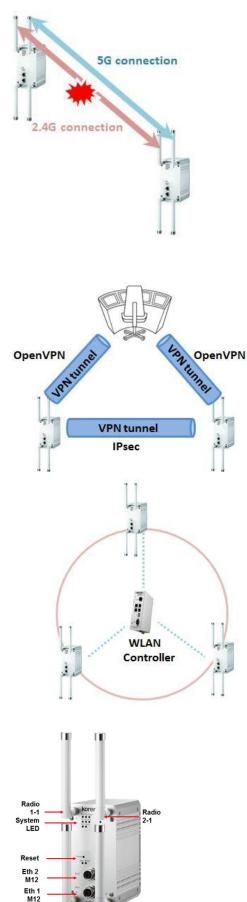
#### **Centralized WLAN Management**

JetWave 3220 V3 and Korenix WLAN controller compose solution-based wireless network. All wireless networks provided by JetWave 3220 V3 APs are central managed by WLAN controller for fast deployment, roaming performance and immediate configuration changes.





JetWave 3220 Appearance



1-2 2-2 Digital Outp

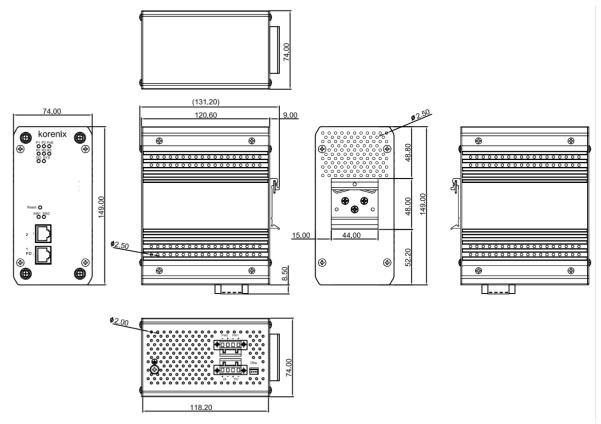
Radio

Power Input


Digital Input Digital Output

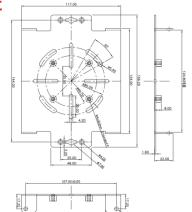
(PoE)

## Dimension



## **Optional Accessory - Celling Mounting Kit**





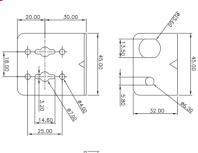
# Optional Accessory - Antenna Mounting Kit



SMA Type Antenna



External RF Cable







# Specification

Technology	
Standard	Wireless: IEEE 802.11a/b/g/n/ac for Wireless LAN IEEE 802.11i Wireless Security Ethernet: IEEE 802.3 for 10BaseT IEEE 802.3ab for 10/100BaseTX IEEE 802.3ab for 1000BaseT IEEE 802.3at for Power over Ethernet plus IEEE 802.11ac Wave 1 Wireless LAN IEEE 802.10 Spanning Tree Protocol IEEE 802.10 for VLAN Highest Data Rate: IEEE 802.11a, g: 54 Mbps IEEE 802.11n: 300Mbps @ 40MHz
Interface	· · · · · · · · · · · · · · · · · · ·
Ethernet Port	2x 10/100/1000Base-T RJ-45 (JetWave 3220 V3) 2x 10/100/1000Base-T M12 (JetWave 3220-M12 V3) IEEE 802.3at PoE+ Complaint in Ethernet Port 1
Power Input	4-pin socket for Dual DC Input
Digital Input/ Output	1x Digital Input, 0: +3V max., 1: +11V-+30VDC 1x Relay Output, 1A@24VDC
Console	3-pin Diag. socket for Diagnostic/CLI
Reset	Reset Factory Default after press 7 seconds
Antenna Socket	2x SMA Female Reverse for WIFI Radio1 2x SMA Female Reverse for WIFI Radio2 Nylok pre-applied
Performance	
CPU	Qualcomm Atheros Processor and 802.11ac WIFI Chipset
Operating Frequency	5GHz Typical Band: (802.11n WIFI) FCC: 5.170-5.250GHz, 5.735-5.835GHz CE: 5.170-5.250GHz (Programmable for other 5G Band) 2.4GHz Band: (802.11n WIFI) FCC: 2.412-2.462GHz CE: 2.412-2.472GHz (Programmable for different country regulations)
RF Modulation	802.11a/n: OFDM (BPSK, QPSK, 16-QAM, 64QAM) 802.11g/n: OFDM (BPSK,QPSK,16-QAM,64QAM)
RF Output Power (Max. of Avg.)	5.8GHz Band: 19dBm@ 802.11a/n HT20 (MCS0/8, 5180MHz) for FCC 23dB EIRP for ETSI 301 893 (Band 1) 25dB EIRP for ETSI 301 893 (Band 4) 2.4GHz Band: 21dBm at 802.11g/n HT40 (MCS0/8, 2422MHz) for FCC 20dB EIRP for CE (ETSI 300 328) (Controllable for different country regulations)
Sensitivity	5 GHz Band: 802.11a: -900Bm@6Mbps,1Rx; -75dBm@54Mbps,1Rx 802.11n HT20: -90dBm@MCS0,1Rx; -71dBm@MCS7,1Rx 802.11n HT40: -87dBm@MCS0,1Rx; -70dBm@MCS7,1Rx 2.4 GHz Band: 802.11b: -94dBm@1Mbps,1Rx; -90dBm@11Mbps,1Rx 802.11g: -92dBm@6Mbps,1Rx; -75dBm@54Mbps,1Rx 802.11n HT20: -91dBm@MCS0,1Rx; -72dBm@MCS7,1Rx 802.11n HT40: -88dBm@MCS0,1Rx; -70dBm@MCS7,1Rx

Power Requirer	nents		
Power	Ethernet 1: IEEE802.3at PoE+ compliant Cables: 2/4-pair UTP/STP Cat. 5E cable (100m)		
	DC Input: Dual 24V (12-48VDC) input		
Power Consumption	Max. 10 Watts @ DC 48V, depend on Radio TX power		
Default WIFI Antenna Characteristics			
Gain	Default Antenna 5G 3.57dBi, 2.4G 2.63dBi,		
Frequency	Available for 5G/2.4G band		
Direction	Omni-Antenna		
Material	Fiberglass		
Management			
Management	Web GUI, Korenix View Utility, SNMP, NTP, IP Setup, DHCP Server/Client, Management VLAN, Configuration Backup/Restore, Reload Default		
Operating Mode	System: Bridge or Router Wireless: Wireless Access Point, Wireless Client WDS-AP, WDS-Client Redundant AP, Redundant Client for wireless redundancy		
Central Management	Standalone/ Controller-Based Mode		
Radio	Radio Bandwidth Control, Output power, Antenna number		
WLAN Setup	Multiple SSID, Radio On/Off, SSID Broadcast, Frequency/Channel Select, Data Rate, VLAN ID, Advanced Settings, Maximum Client number		
Link Integration	Wire and Wireless Link Fault Pass-Through		
WMM	WMM QoS		
Traffic Shaping	Downstream/ Upstream Traffic Limit		
Router	Static, DHCP, LAN/WAN IP, IP/Port Filtering		
STP	Support Spanning Tree Protocol		
SNMP	Simple Network Management Protocol v1/v2c/v3, Function-based MIB		
MIB	Function-based Management Information Base for SNMP Management		
MIB Status			
·	for SNMP Management Wireless Status, Associated client, Ping, Site		
Status	for SNMP Management Wireless Status, Associated client, Ping, Site Survey, Ping Watchdog Antenna Alignment Tool		
Status Link Test	for SNMP Management Wireless Status, Associated client, Ping, Site Survey, Ping Watchdog Antenna Alignment Tool Data Rate Test		
Status Link Test SNMP Trap	for SNMP Management Wireless Status, Associated client, Ping, Site Survey, Ping Watchdog Antenna Alignment Tool Data Rate Test SNMP Trap to specific server		
Status Link Test SNMP Trap SMTP System Log	for SNMP Management Wireless Status, Associated client, Ping, Site Survey, Ping Watchdog Antenna Alignment Tool Data Rate Test SNMP Trap to specific server E-mail Alert		
Status Link Test SNMP Trap SMTP System Log Security	for SNMP Management Wireless Status, Associated client, Ping, Site Survey, Ping Watchdog Antenna Alignment Tool Data Rate Test SNMP Trap to specific server E-mail Alert System events log		
Status Link Test SNMP Trap SMTP System Log Security Security	for SNMP Management Wireless Status, Associated client, Ping, Site Survey, Ping Watchdog Antenna Alignment Tool Data Rate Test SNMP Trap to specific server E-mail Alert System events log Multi-SSID (up to 8x ESSID for each radio)		
Status Link Test SNMP Trap SMTP System Log Security Security Security Secured Access	for SNMP Management Wireless Status, Associated client, Ping, Site Survey, Ping Watchdog Antenna Alignment Tool Data Rate Test SNMP Trap to specific server E-mail Alert System events log Multi-SSID (up to 8x ESSID for each radio) HTTPS, SSH, IEEE 802.1X, MAC Address ACL		
Status Link Test SNMP Trap SMTP System Log Security Security	for SNMP Management Wireless Status, Associated client, Ping, Site Survey, Ping Watchdog Antenna Alignment Tool Data Rate Test SNMP Trap to specific server E-mail Alert System events log Multi-SSID (up to 8x ESSID for each radio)		
Status Link Test SNMP Trap SMTP System Log Security Security Security Secured Access	for SNMP Management Wireless Status, Associated client, Ping, Site Survey, Ping Watchdog Antenna Alignment Tool Data Rate Test SNMP Trap to specific server E-mail Alert System events log Multi-SSID (up to 8x ESSID for each radio) HTTPS, SSH, IEEE 802.1X, MAC Address ACL Inbound/outbound firewall for IP/MAC filtering		

Mechanical		Арр
Enclosure	IP31 protection	Cert
Antenna connector	Reverse SMA	
Mounting	Din-Rail, Wall-Mount, Celling-Mount (Option Accessory)	
Dimension	149 mm(H) x 120.6 mm(D) x 74 mm(W)	
Weight	1.5 kg with package, without optional accessary	Warr
Environmen	tal	Opti
Operating	Temperature: -40 ~70°C Humidity: 5% ~ 95% (operating)	Celli Mour
Storage	Temperature: -40 ~ 85°C	Exte Ante

Approvals	
Certification	CE RED CE EN55022/55024 EN 301 489-1/17 EN 301 893 V1.7.1 EN 300 328 V1.8.1 Safety EN60950-1 FCC Part 15B Class A Railway
Warranty	5 years
Option Accessory	
Celling Mounting	Celling Mounting Plate, Used for Celling-/Wall- mounting, Dimension: 156x117x22mm
External Antenna Mounting Kit	Antenna Mounting L Plate Extended Radio Cable: RG316 Cable, L=90cm, SMA Male Reverse to SMA Female Reverse

Ordering Information	
JetWave 3220 V3	Industrial Dual 802.11ac 2.4G/5G 2T2R MIMO Wireless AP
JetWave 3220-M12 V3	Industrial Dual 802.11ac 2.4G/5G 2T2R MIMO Wireless AP, 2x Gigabit Ethernet M12 Connectors
Includes:	JetWave 3220 V3/3220-M12 V2 4x Default Antenna Din-Rail ,Power/DI+DO connector Quick Installation Guide

Optional Accessory		
JetWave 3400/3300/3200 Series External SMA Antenna Mounting Kit	4x Antenna Mounting L Plate 4x 90cm RG 316 Extended SMA Type Radio Cable 1x Celling-Mounting Plat	
Power Source Equipment (PSE)		
Gigabit Managed PoE+ Switch:	JetNet 5310G Industrial 8 PoE + 2 Gigabit Combo Managed High Power IEEE802.3at PoE Switch, - 40~75°C	
Gigabit 24V Booster PoE+ Switch	JetNet 3906G Industrial 6-port Gigabit IEEE802.3af/at PoE Switch JetNet 3810Gf Industrial 8 FE PoE + 2 GbE SFP Booster PoE Switch JetNet 3810G Industrial 8 FE PoE + 2 GbE Booster PoE Switch	
Gigabit PoE+ Injector	JetCon 1702-A Industrial 2-Port High Power PoE Injector, A-Mode, -40-75°C JetCon 1702-B Industrial 2-Port High Power PoE Injector, B-Mode, -40-75°C	