One and Two Port Ruggedized USB Isolators

UHR401 & UHR402



The UHR401 and UHR402 are One and Two Port Ruggedized Isolators. They are designed and tested to meet heavy industrial EMC standards. High retention USB connectors hold standard USB cables tight and are perfect for high vibration applications – requiring up to 3.2 lbs-force to disconnect them. They have 4 kV Isolation between the upstream and downstream USB ports to protect expensive equipment from dangerous ground loops and to help ensure data integrity. They are also suitable for integration into medical applications requiring 60601-1 certification.

The Heavy Industrial EMC specifications allow these isolators to operate in unfriendly electrical environments – such as near variable frequency drives, motor control centers, welding, and other large electrical loads.

They are powered from an external 10 to 30 VDC power supply unit. The product comes with an international power supply that has US, EU, and UK blades.

The downstream port(s) provides up to 500 mA of power to connected USB devices.

PRODUCT FEATURES

- 4 kV Isolation
- High Retention USB Connectors
- ESD Protection 15 kV Air
- Heavy Duty Case Panel Mount or optional DIN rail adaptor clips

B&B ELECTRONICS

- USB 2.0 Full Speed
- One and Two Port Version

ORDERING INFORMATION

MODEL NUMBER	USB SPEED
UHR401	1 Port Rugged USB Isolator
UHR402	2 Port Rugged USB Isolator

Both models include a 12 VDC Wall Plug In Power Supply and 6 ft. (1.8 m) USB cable.

ACCESSORIES

PS12VLB-INT-MED - Replacement Power Supply 12Vdc, Medical Grade - US, EU, UK Blades.

MDR-20-24 - DIN rail mount power supply 24VDC, 1.0 A output power

 $\ensuremath{\text{PSPT-LB}}$ - Stripped and Tinned Power connector for use with industrial power supply. Locking Barrel Connector.

USBAMBM-6F - 6 ft. (1.8 m), Type A Male to Type B Male (Grey)

DRAD35 - DIN rail adapter clip

Learn More!

Ruggedized USB Connections for Tough Environments

www.bb-elec.com/USBTough

*Carrier data charges may apply.



One and Two Port Ruggedized USB Isolators

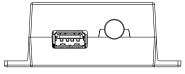
UHR401 & UHR402

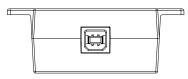


SPECIFICATIONS

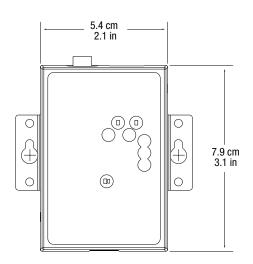
USB INTERFACE	
Standards	USB 1.1 & 2.0 (12 Mbps)
Upstream Port	(1) Type B Female – High Retention
Downstream Port	(1 or 2) Type A Female – High Retention
Speed	12 Mbps Multi-transaction Translator, 1 per port
Isolation	4 kV – Upstream to Downstream
ESD	15 kV Air, 8 kV Contact
High Retention	USB Ports require 15 N (3.2 lbs-force) withdrawal force using standard USB Cable
INTERFACE	
USB Ports	High Retention USB Type B (Upstream) , Type A (Downstream), Minimum withdrawal force of 15 Newtons (~3.4 lbs-force)
LED Indicators	Power from USB bus
POWER	
Source	External
Power Connector	Threaded barrel jack
Input Voltage	10 to 30 VDC
PSU	Input :110 – 240 VAC, 50 / 60 Hz US, EU, UK Blades Included Output: 12 VDC
Barrel Jack	Barrel Jack, Center Positive
Power	UHR401 – 4 Watts (External Source) UHR402 – 7 Watts (External Source) Locking / Threaded, Center Positive
Downstream Power	500 mA per port
INDICATORS	
Power	Green LED
Port Ready	Green LED

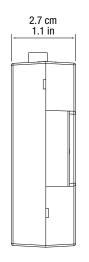
MECHANICA	AL	
Dimensions		7.9 x 5.4 x 2.7 cm (3.1 x 2.1 x 1.1 in)
Enclosure		IP 30, Plastic
Weight		0.15 lbs (80 g)
MTBF UHR401		375842 Hours
MTBF UHR402		353807 Hours
MTBF Calc. Method		MIL 217F Parts Count Reliability
ENVIRONME	ENTAL	
Operating Temperature		0 to 50°
Storage Temperature		-40 to 85°C
Operating Humidity		0 to 95% Non-condensing
APPROVALS/CERTIFICATIONS		
Emissions	FCC Class	B, CISPR Class B (EN55022)
CE	EN61000-6-2:2005 (Heavy Industrial) EN61000-4-2:2008 (ESD) +/- 8kV contact, +/-15 kV air EN61000-4-3:2006 (RI) 10 V/m, 80-1000 Mhz; 3 V/m 1.3 to 2.7 GHz EN61000-4-4:2004 (EFT Burst) +/- 2kV DC ports; +/- 1 kV signal ports EN61000-4-5:2005 (Surge) +/- 2 kV com; +/- 1 kV differential EN61000-4-6:2008 (CI) 10 Vrms, 0.15 to 80 MHz EN61000-4-8:2001 (Magnetic) 10 A/m, 50 Hz & 60 Hz	
Other	IEC60068-	2-27 (Shock) 50G Peak, 11 ms, 3 axes 2-6 (Vibration) 140-500 Hz, 4G, 3 axes 2-32 (Drop) 10 total drops from sides, corner, edges

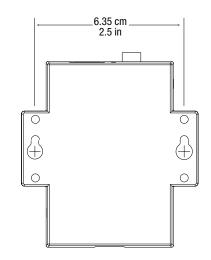




MECHANICAL DIAGRAM







orders@bb-elec.com support@bb-elec.com