

# **WISE-710**

# ARM Cortex<sup>™</sup>-A9 Industrial Gateway with 2 x LAN. 3 x COM Ports. 4 x DI/DO



# **Features**

- NXP® ARM® Cortex™-A9 i.MX6 processor
- 1 GB DDR3L RAM and 8 GB eMMC storage onboard
- 10/100/1000 Mbps Ethernet ports
- CANBus with programmable bit rate of up to 1 Mb/sec
- Embedded security chip for data security
- DIO wet contact & dry contact by switch support
- Isolated protection of digital input/output
- Optional mPCle expansion solt for wireless modules
- Operating system Linux Ubuntu 16.04 (Default) and Yocto 2.1 support
- Wide operating temperature range (-20~55°C/-4~131°F)
- Advantech WISE-PaaS/Edgelink support with more than 200 I/O drivers



# Introduction

The WISE-710 industrial IoT gateway is an open platform with Cortex A9 processor, equipped with 3 x serial ports, 2 x 10/100/1000 Ethernet ports, and 4 x DI/DO which is great solution to connect your legacy equipments to the new mesh networks. All collected data to the cloud is secured by key encryption technology from embedded security chip. With its rich I/O, and wide operating temperature design, the gateway plays a role as PLC-side protocol converter, and also data logger for multiple industrial applications.

# **Specifications**

#### General

Certification CE, FCC Wall-Mount/ DIN-Rail Mounting 5W @ 24V<sub>DC</sub> 24V<sub>DC</sub> ± 20%, 0.5A

Power Consumption Power Requirements

Dimension (W x H x D) **OS Support** 

Weight (Net)

## **System**

CPU **Indicators** 

LEDs for Power, Wireless, LAN, Serial Storage 8GB eMMC 1GB DDR3 RAM **Working Memory** SD Slot 1 x Micro-SD slot Real-time Clock

## **Communication**

Ethernet Port

Serial Port COM1 1x RS232/485, DB9, 0.15~115.2kbps

COM2 1x RS485/CANBus (by switch), 2pin, 50~921.6kbps; CANBus, 20~1000k COM3 1x RS485, 2pin, 0.15~115.2kbps 2 x 10/100/1000 Base-T RJ-45 ports 1 x Micro USB Host (Support flash storage)

115.58 x 73 x 36 mm (tbc x 2.87 x 1.42 in)

Linux Ubuntu 16.04 (Default) and Linux Yocto 2.1

NXP® ARM® Cortex™-A9 i.MX6 dual-core 1.0 GHz processor

**USB Port** Isolated DI/DO 4-ch digital input, 4-ch digital output, isolation protection voltage 2000 V<sub>DC</sub>

0.17 kg (0.375 lb)

Expansion slot 1x Full size mPICe with USB signal

## **Gateway Software**

**Application Software** WISE-PaaS/Edgelink Number of IO Tag 3000 Tags more than 200 drivers Protocol Support

## **Environment**

-20  $\sim$  55 °C (-4  $\sim$  131 °F) with 0.7 m/s air flow -40  $\sim$  75 °C (-40  $\sim$  167 °F) **Operating Temperature** 

Storage Temperature

Humidity10 ~ 95% RH @ 40 °C, non-condensingVibration During Operation2 Grms, IEC 60068-2-64, random, 5 ~ 500 Hz, 1 hr/axis.Shock During Operation10G, IEC 60068-2-27, half sine, 11 ms duration

# Ordering Information

WISE-710-N600A Cortex™-A9 Processor, Linux Ubuntu 16.04, 2 x LAN, 3 x COM, 4 x Di/DO, 1 x mPCle WISE-710-N600A with Linux Yocto, EdgeLink 3000 ESRP-PCS-WISE710

# **Expansion Kits**

## WISE-710-0010A

## **Analog Input**

Channels

Resolution Sampling Rate Accuracy

4
16bits Bipolar; 15bits Unipolar
10Hz (Total) with50/60Hz Rejection
±0.1% for Voltage Input; ±0.2% for Current Input
0-150mV, 0-500mV, 0-1V, 0-5V, 0-10V, ±150mV, ±500mV, Input Range ±1V,±5V, ±10V, 0~20mA, ±20mA, 4-20mA

>1M $\Omega$  (Voltage), 240  $\Omega$  (External resistor for current) Input Impedance Support Data Scaling and Averaging

# **Digital Input**

Channels 4 (Dry Contact)

Supports 200Hz Counter Input (32-bit + 1-bit overflow)

Supports keep/discard counter value on power-off Support inverted digital input status

# WISE-710-0020A

#### **Digital Input**

6 (Dry Contact)

Supports 3kHz Frequency Input

# **Digital Output (Sink Type)**

Channel

**Output Current** 100 mA, At 0 -> 1: 100 us, At 1 -> 0: 100 us (for Resistive

Supports Pules Output 5 kHz

Max. Load Voltage

#### **Serial Port**

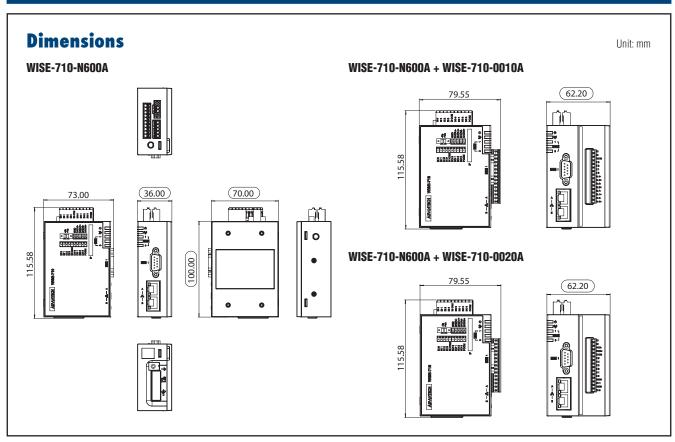
Port Number Type RS-485 Data Bits 7, 8 1, 2 Stop Bits

Parity None, Odd, Even

Baud Rate (bps) 1200, 2400, 4800, 9600, 19200, 38400, 57600, 115200 Protocol Modbus/RTU (Total 32 addresses by 8 max. instructions)

**ADVANTECH IoT Edge Gateway Solution** 

All product specifications are subject to change without notice.



# **Optional Accessories**

## **WiFi Solution**

WiFi Module, 802.11 a/b/g/n (2.4&5GHz), BT5, 1T1R Half-size to Full-size Mini PCle Bracket Pack Cable Ant. SMA/F-R-BH MHF1/113 BLK L100mm 968AD00605 9656EWMG00E 1750009036-01 1750008717-01 Support 5G Band, Dipole Ant. D.B 2.4/5G WIFI 3dBi SMA/M-R

## LTE Solution

968AD00589 LTE Module, Global Band

Dipole Ant. LTE 1.5/2dBi SMA/M BLK 144 (TELEC Certified)
Cable Ant. SMA/F-BH MHF1/113 BLK L100mm 1750009067-01 **1750009035-01** 

#### **Others**

96FMMSDI-4G-ET-AT196FMMSDI-8G-ET-AT1 ATP 4G MICRO SD CARD I-GRD SLC(G) ATP 8G MICRO SD CARD I-GRD SLC(G)

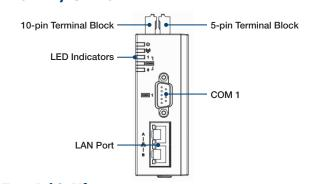
## **Power Supply**

96PSD-A20W24-MM A/D 100-240V 20W 24V MDR DIN RAIL PSU power cord (USA), AC Conn., 3-pin, UL/CSA, 1.83M PSU power cord (CN), AC Conn., 3-pin, CCC, 1.5M PSU power cord (EU), AC Conn., 3-pin, 80CM (EU) 1700029720-01 1700030520-01 1700031408-01

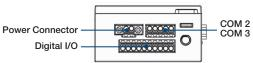
# **Power Adaptor**

XWISE-IPU15-108 110-220V AC Adaptor, US AC Plug XWISE-AUPLUG XWISE-EUPLUG XWISE-UKPLUG AU Type Plug for XWISE-IPU15-108 EU Type Plug for XWISE-IPU15-108 UK Type Plug for XWISE-IPU15-108

# Front I/O View



# Top I/O View



# **Underside I/O View**

